0001100101001000000111

BN-GS-2244P4S

24 Ports 10/100/1000Mbps Managed PoE Switch with 4Gigabit Combo Uplink 400W





Key Features:

Ports: Provide 24*10/100/1000Mbps PoE ports and 4 *1000Mbps RJ45/SFP Combo Uplink,1Console port PoE Standard: IEEE802.3af/at Power over Ethernet (PoE) Compliant Total Power: Total power budget of 400W and 30W for all singe PoE ports Self-adaption: RJ45 port supports 10/100/1000Mbps Auto MDI/MDIX Managed: Support remote web managed, VLAN and storm control and IPV6 management etc. Wide Application: Designed for Wifi AP and IP Security camera.VoIP etc Surge protection: Protect the device from lighting surges and others electrical hazards **Considerate Design:** Rack mount installation with fanless design

Easy to use: Plug and play, No configuration required



Featuring 24* 10/100/1000Mbps PoE ports which support IEEE802.3af/at standard and 4 * 1000Mbps Uplink and 4 Gigabit SFP ports. the PoE switch provides Maximun power budget of 400W and 30W for single PoE ports sepectively, allowing users to have several different Networking products configured



Surge Protection Design

Reaching 6KV surge protection, the PoE ports owns the capacity to keep the PoE Switch from lightning strikes and other electrical surges, offering reliable performance even in some harsh environments.





Cost-effective IPv6 Managed Gigabit PoE Switch Solution

With layer 2+ managed Gigabit PoE Switch, It provides IPv6/IPv4 management and built-in L2/L4 Gigabit Switching engine, and supports high-speed transmission of surveillance images and videos.



4 Gigabit SFP Uplink Port

With 4 SFP module slot available, the SFP uplink port is ideal for connecting the switch to the network's backbone, providing more than enough bandwidth and stability for ultra high speed data transferring, Beside the SFP can transmitte the date with Max 100Km distance with more economic solution 2

BN-GS-2244P4S

24 Ports 10/100/1000Mbps Managed PoE Switch with 4Gigabit Combo Uplink 400W



Technical Datasheet

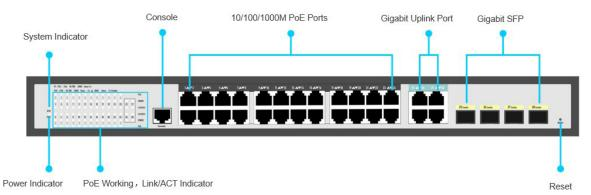
Model	BN-GS-2244P4S	
Hardware Specifications		
Connector	2410/100/1000BASE-T RJ45 auto MDI/MDIX ports 4 10/100/1000BASE-T RJ45 auto MDI/MDIX ports 4 1000 Base-X SFP Slots 1 Console port	
PoE Port	24 10/100/1000Mbps POE PSE port	
LED indicators	Power Indicator: PWR(green). Network Indicator: Link(yellow) PoE Working Indicator: PoE(green)	
Switch Architecture	Store and Forward	
Transmission model	IEEE802.3X full-duplex and Backpressure half-duplex	
	Backplane bandwidth	64Gbps
Switch Performance	Packet forwarding rate	47.61Mpps
	MAC address	16k
Power requirement	AC100-240V 50/60Hz	
ESD Protection	6KV ESD	
Dimension(W×D×H)	440mm x 290mm x 44.5mm(17.32in x 11.42in x 1.75in)	
Weight	4kg	
Power over Ethernet (PoE) Specific	ations	
Network standard	IEEE802.3i 10 BASE-T IEEE802.3u 100 BASE-TX IEEE802.3ab 1000BASE-T IEEE802.3x Flow Control IEEE802.3af Power over Ethernet IEEE802.3at Power over Ethernet IEEE802.3az EEE	
PoE Standard	IEEE 802.3af Power over Ethernet/PSE IEEE 802.3at Power over Ethernet Plus/PSE	
PoE Supply Type	1/2(+), 3/6(-) End-span	
PoE Power Output	Per Port 52V DC, 300mA. max. 15.4 watts (IEEE 802.3a Per Port 52V DC, 600mA. max. 30 watts (IEEE 802.3at)	
PoE Power budget	400W	
MTBF	44,362 hours	
Layer 2 Functions		
Port Mirroring	TX / RX / both Many-to-1 monitor	
Vlan	802.1Q tagged-based VLAN Up to 256 VLAN groups, out of 4094 VLAN IDs 802.1ad Q-in-Q tunneling Voice VLAN;Protocol VLAN;Private VLAN (Protected po	rt),GVRP
Link Aggregation	IEEE 802.3ad LACP and static trunk Supports 8 groups of 8-port trunk	
Spanning Tree Protocol	STP, IEEE 802.1D Spanning Tree Protocol RSTP, IEEE 802.1w Rapid Spanning Tree Protocol	

BN-GS-2244P4S 24 Ports 10/100/1000Mbps Managed PoE Switch with 4Gigabit Combo Uplink 400W



IGMP Snooping	IGMP (v2/v3) snooping IGMP querier Up to 256 multicast groups
MLD Snooping	MLD (v1/v2) snooping, up to 256 multicast groups
Access Control List	IPv4/IPv6 IP-based ACL / MAC-based ACL
PoE Management	Open or close port Standard POE scheduling management Power and current display Automatic restarting function of equipment dead machine Timing Support IP bindings restarting
QoS	8 mapping ID to 8 level priority queues Port number 802.1p priority 802.1Q VLAN tag DSCP field in IP packet Traffic classification based, strict priority and WRR
Security	IEEE 802.1X port-based authentication Built-in RADIUS client to co-operate with RADIUS server RADIUS / TACACS+ user access authentication IP-MAC port binding MAC filtering Static MAC address DHCP Snooping and DHCP Option82 STP BPDU guard, BPDU filtering and BPDU forwarding DoS attack prevention ARP inspection IP source guard
Management Function	
Basic Management Interfaces	Web browser / Telnet / SNMP v1, v2c, V3 Firmware upgrade by HTTP / TFTP protocol through Ethernet network Remote / Local Syslog,System log,LLDP protocol ,SNTP
Secure Management Interfaces	SSH, SSL, SNMP
SNMP MIBs	RFC 1213 MIB-II RFC 1215 Generic Traps RFC 1493 Bridge MIB RFC 2674 Bridge MIB Extensions RFC 2737 Entity MIB (Version 2) RFC 2819 RMON (1, 2, 3, 9) RFC 2863 Interface Group MIB RFC 3635 Ethernet-like MIB
Environment	
Safety	FCC Part15 Class A,CE.RoHs
Environment specification	Operating temperature: -20℃~55℃,operating humidity: 10%~90% Storage temperature: -20℃~70℃,storage humidity: 5%~95%

Interfaces




100001100101001000001110

BN-GS-2244P4S

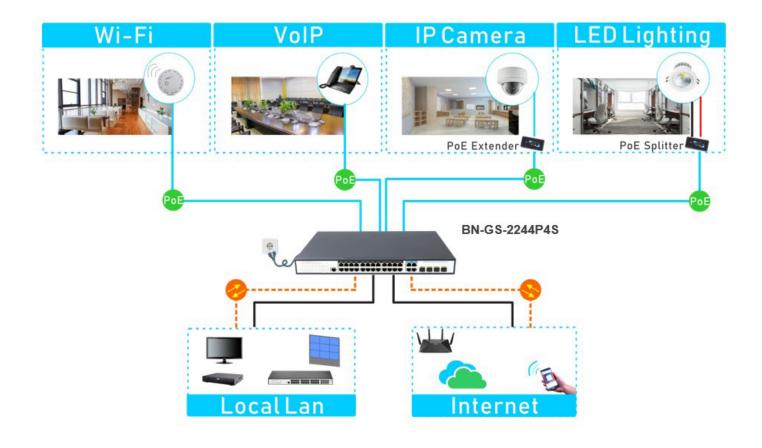
24 Ports 10/100/1000Mbps Managed PoE Switch with 4Gigabit Combo Uplink 400W



Structure Diagrams



Applications



Ordering Information	
BN-GS-2244P4S	24 Ports 10/100/1000Mbps managed PoE switch with 4 Gigabit Combo Uplink and 1 Console port,6KV surge protection,IEEE802.3af/at

ANKARA MERKEZ İSTANBUL Malzeme Satış İSTANBUL Network İZMİR BURSA Tel: (312) 434 22 45 Faks: (312) 431 19 53 Tel: (212) 347 75 40 Faks: (212) 347 75 44 Tel: (216) 384 50 61 Faks: (216) 384 50 26 Tel: (232) 489 07 55 Faks: (232) 425 21 49 Tel: (224) 274 00 55 Faks: (224) 273 00 26 www.bimel.com.tr bimel@bimel.com.tr

