BN-IPW-120-48 48V/120W Industrial Din Rail PoE adaptor





Key Features:

- Industrial 120-watt DIN-Rail mount AC/DC Power supply
- Universal AC input from 90 to 264 VAC
- 48V DC output
- Short circuit, current overload, over-voltage, and over-temperature protection
- High-efficiency of 89%
- Cooling by free air convection
- EN90650-1, EN61000-6-2, and (EN50082-2) approved



Industrial 120-Watt AC to DC Power Supply, DIN-Rail Mount, Choose or 48 Volt Output

The BN-IPW-120-48 is a 120-watt industrial DIN-rail mount AC to DC power supply with a choice of voltage output. It features a wide AC input range, high-efficiency, and full load operation over a broad ambient temperature range. The slim, rugged metal case includes a clip that mounts onto standard TS-35/7.5 and TS-35/15 sized DIN rails. Internal circuitry protects against current overload, over-voltage, excessively high temperatures, and short circuits. The BN-IPW-120-48 is fully certified to EMC and safety standards like TUV EN60950-1, EN61000-3-2. It fits well into control panels and is ideal for powering unmanaged and managed Ethernet switches and networking devices.

Stable Performance under Difficult Environments

Benchu Group DC single output industrial DIN rail power supply units come with such protection features as short circuit, overload, over voltage and over temperature for the stable operation of industrial Ethernet equipment. It uses the free air convection cooling system to prevent operating temperature from rising. Being able to operate under the temperature range from -40 to 85 degrees C (maximum), the DC single output industrial DIN rail power supply units can be placed in almost any difficult environments.

Compact Size with more Practicability and Convenience

The new released series of DC single output industrial DIN rail power supply units to make sure that industrial Ethernet devices, specially designed for the harsh working environment, get DC voltage power easily.

This DC single output industrial DIN rail power supply units accept universal 100-240V AC input voltage and provide 48-56V DC power output with various watt values. Its power supply units are designed in compact size and can be installed on DIN rail installation. It is an ideal and convenient DC power feeding solution for Industrial equipment under heavy Industrial environments.

BN-IPW-120-48 48V/120W Industrial Din Rail PoE adaptor

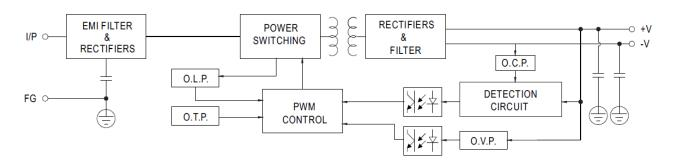


Technical Datasheet

Model	BN-IPW-120-48
Power	
Rated Power	120 watts
Output Voltage	48V
Connection	Input: 3-position terminal block; Output: 4 position terminal block
Input Voltage	90 to 264 VAC 127 to 370 VDC
Overload Protection	105% ~ 130% constant current limiting, auto-recovery
Switch Architecture	Store and Forward
Inrush Current	Cold start, 20 A at 115 VAC, 35 A at 230 VAC
Hold Up Time	60 ms / 230 VAC and 12 ms / 115 VAC at full load
Mechanical	
Dimensions	32 x 125.2 x 102 mm
Weight	0.51 kg (1.1 lbs.)
Shock / Vibration	10 to 500 Hz, 2G 10 min./cycle, 60 min. along X, Y, Z axes; IEC60068-2-6 compliance
Ratings	
Operating Temperature	-40 to 85°C (refer to output derating curve)
Humidity	5 to 95% non-condensing
Safety Standards	TUV EN60950-1, EN60204-1, and EAC TP TC 004 approved
EMC	EN55032 (CISPR32), EN61204-3 Class B, EN61000-3-2,-3, EAC TP TC 020, EN61000-4-2,3,4,5,6,8,11, EN55024, and EN61000-6-2 (EN50082-2)
MTBF	488,253 hours per MIL-HDBK-217F (25°C)

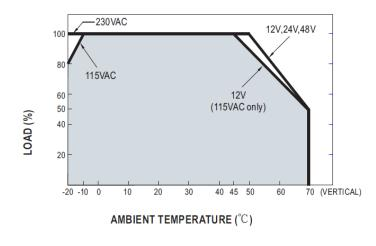
Block Diagram

fosc: 70KHz

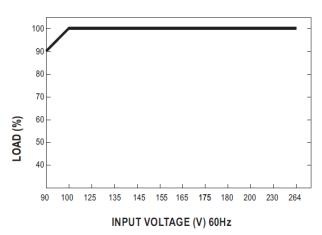




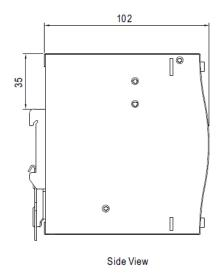
Derationg Curve

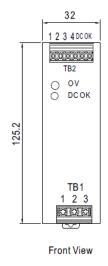


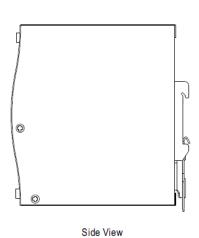
Static Characteristics



Mechanical Specification



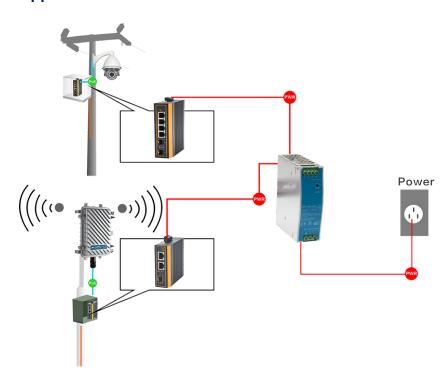




BN-IPW-120-48 48V/120W Industrial Din Rail PoE adaptor



Applications



Ordering Information		
	BN-IPW-120-48	Industrial 120-Watt AC to DC Power Supply, DIN-Rail Mount, 48 Volt Output

